# STUR-D-STOR

#### ASSEMBLY INSTRUCTIONS & PARTS MANUAL #1540703

## **HOME SHELVING SYSTEM, Model No. LSS-361872**

STUR-D-STOR, Dickson, TN 37056-1888 \* (615) 446-8000

#### Be Sure To Save This Instruction Sheet For Future Reference!

CONGRATULATIONS on your selection of Tennsco's STUR-D-STOR home shelving system. The STUR-D-STOR system is designed for use in the home, the office, and the industrial workplace. STUR-D-STOR shelving systems provide sturdy shelving which may be used as either a single upright unit or split in half to provide shelving with a handy work surface. Our unique shelf support design provides support for loads of up to 1,000 pounds per shelf!

#### LIMITED WARRANTY

Tennsco warrants goods purchased hereunder to be free of defects in materials and workmanship for a period of one (1) year from the date of shipment, hereunder. This warranty shall not apply in the event goods are damaged as a result of misuse, abuse, neglect, accident, improper application, modification or repair by persons not authorized by Seller, where goods are damaged during shipment, or where the date stamps on the goods have been defaced, modified or removed. UNLESS CONSIDERED UNENFORCEABLE OR UNLAWFUL UNDER APPLICABLE LAW:

- a. ALL IMPLIED WARRANTIES, INCLUDING BUT NOT LIMITED TO WARRANTIES OR MERCHANT ABILITY AND FITNESS FOR A PARTICULAR PURPOSE ARE HEREBY EXCLUDED.
- b. BUYERS REMEDY, IF ANY, FOR ANY DEFECTIVE GOODS SHALL BE LIMITED TO A REFUND BY SELLER OR REPLACEMENT OF THE GOODS AT SELLER'S OPTION, AND SHALL IN NO EVENT INCLUDE DAMAGES OF ANY KIND, WHETHER INCIDENTAL, CONSEQUENTIAL OR OTHERWISE.

NO GOODS ACCEPTED FOR RETURN WITHOUT PRIOR APPROVAL. Seller shall have the right to inspect any goods claimed to be defective at Buyers place of business or require Buyer to return the goods to Seller for inspection on Seller's premises. Transportation charges covering returned goods will be borne by Seller only if such goods are proven to be defective, are covered by this warranty and are returned within the warranty period stated above.

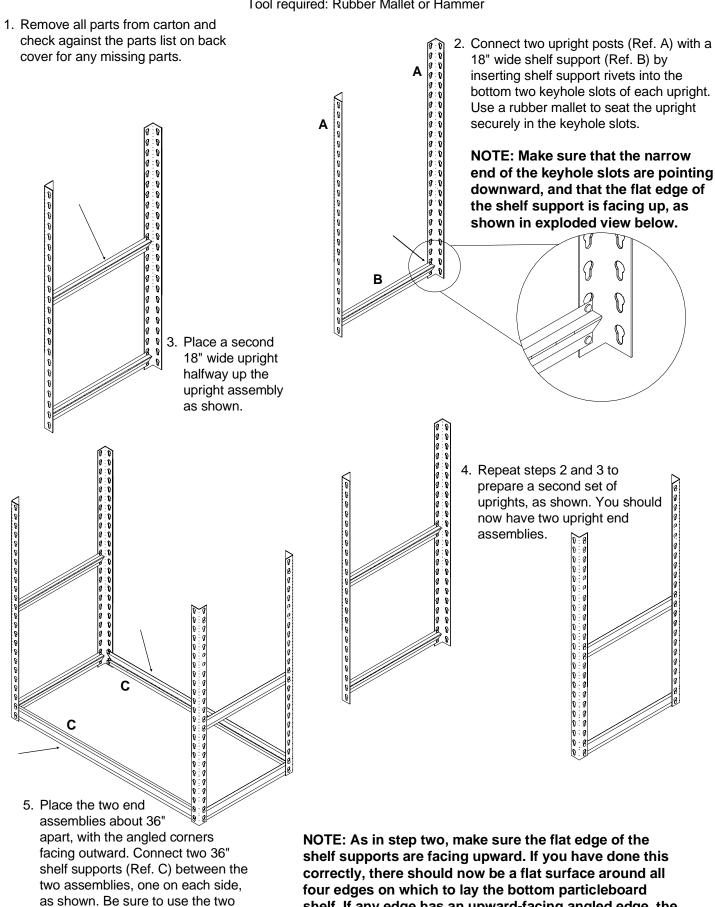


#### **GENERAL SAFETY INFORMATION**

Some parts may have sharp edges. CARE must be taken when handling various pieces to avoid injury. For safety, wear a pair of work gloves when assembling or performing any maintenance on shelving unit. Shelving unit is designed to be placed upright on a flat surface. Distribute the weight of items stored on the shelves evenly across the shelves. Do not place heavier items on the upper shelves. If the shelving unit is to be located in an uneven manner or positioned on an unlevel surface, the unit should be secured to a wall or floor with appropriate fasteners. Do not use as a ladder!

### **Step By Step Installation Instructions**

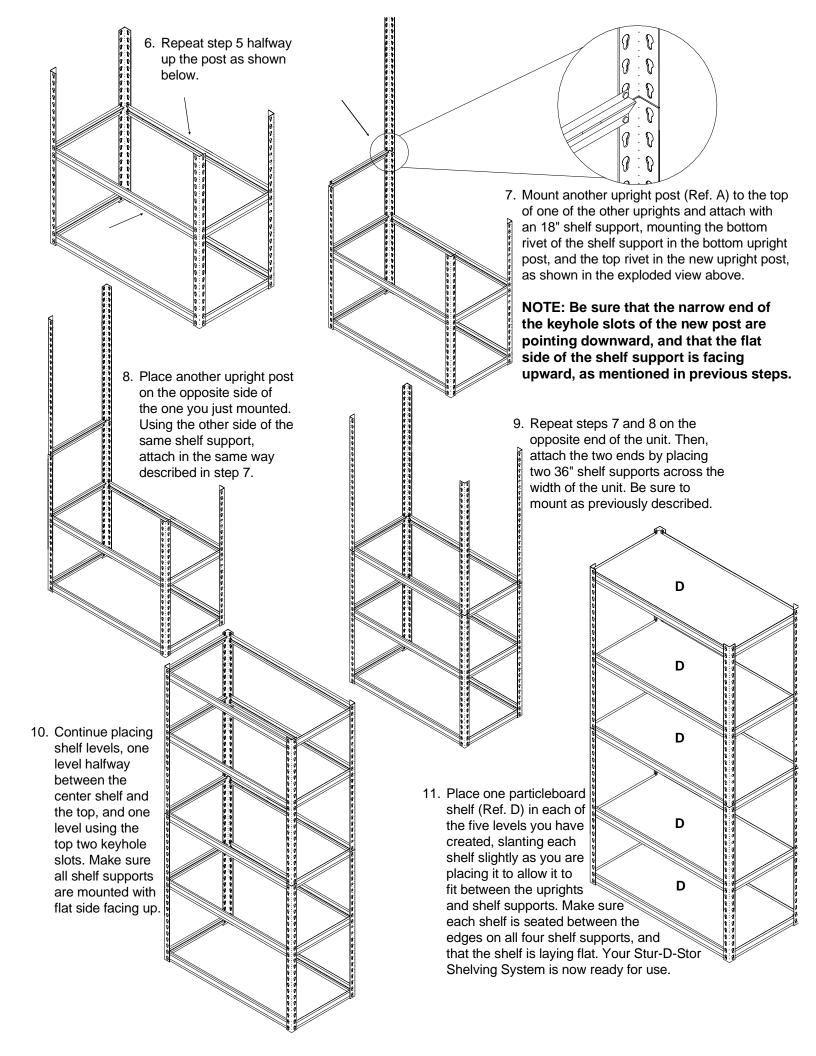
Tool required: Rubber Mallet or Hammer



keyhole slots nearest the floor, as

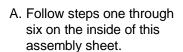
before.

four edges on which to lay the bottom particleboard shelf. If any edge has an upward-facing angled edge, the upright has been inserted upside-down.

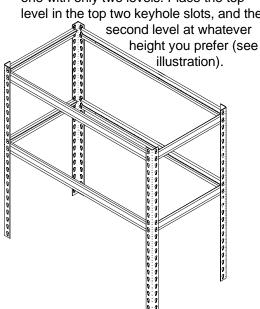


### Assembly as a Workbench/Shelf Unit

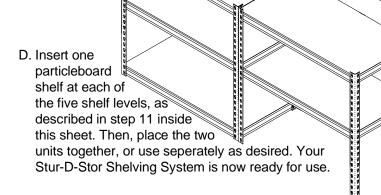
Tool required: Rubber Mallet or Hammer



C. Now, build the second unit in the same manner as you did the first unit, except this one with only two levels. Place the top level in the top two keyhole slots, and the



B. Instead of stacking the uprights on top of each other, as shown in step seven inside this sheet, place four shelf supports in the top two keyhole slots, being sure that the flat edge of each shelf support is facing up as described in earlier steps.



# 

**Parts List** 

REF. NUMBER	DESCRIPTION	PARTS NO.	QTY.
A	Upright Post	EUR-36	8
В	Shelf Support (18" wide)	VDRS-1816	10
С	Shelf Support (36" wide)	VDRS-3616	10
D	Particleboard Shelf	PBV-3618	5

#### ORDER REPLACEMENT PARTS DIRECT FROM FACTORY

Please Provide the following information:

- Model Number
- Part Description and Number as Shown Above

Contact: STUR-D-STOR, P.O. Box 1888

Dickson, TN 37056-1888 (615) 446-8000 (800) 251-8184