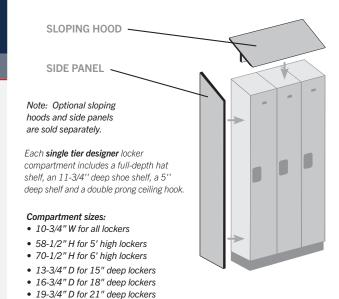
# 12" Wide Designer Lockers Single Tier

# 12" WIDE SINGLE TIER DESIGNER WOOD LOCKERS 5' HIGH AND 6' HIGH

Constructed of industrial grade particleboard and covered with durable high pressure laminate, Salsbury 31000 series 12" wide single tier designer wood lockers are ideal for settings where a professional environment is desired. 12" wide single tier designer wood lockers feature a gray, blue, black, maple, cherry or mahogany finish and are available in 15", 18" and 21" depths. 12" wide single tier designer wood lockers are available in heights of five (5) feet and six (6) feet and include a 4" high black base (add 4" for the base). Optional matching laminated sloping hoods and side panels easily attach to single tier designer lockers and provide a finished look to an individual locker or a row of lockers. All locker doors are 12" W x 3/4" D and include a black name / number plate (custom engraving #33360 is available as an option upon request). All locker doors also include heavy duty concealed hinges and a lift up handle and recessed hasp for added security - built-in locks (#33310 for combination and #33315 for key), padlocks (#33320 for combination and #33325 for key), electronic locks (#33390) and resettable combination locks (#33395) are available as options upon request. One wide single tier designer lockers are available as fully assembled units only. Three (3) wide single tier designer lockers are also available as fully assembled units only and require minor assembly - see all designer locker options and locks on pages 78-79.

#### **DESIGNER LOCKER OPTIONS**



Note: It is recommended that all lockers be wall and/or floor anchored.

See ALL designer locker options and locks on pages 78-79 See ALL benches on pages 96-101

# Current Pricing and Volume Discounts Available at Lockers.com!





# 5' HIGH LOCKERS

### 12" WIDE SINGLE TIER - ONE WIDE

MODEL	UNIT SIZE	WEIGHT	PRICE
ONE WIDE - (64" H with	h base)	Compartment Size*: 10-3/4"	W x 58-1/2" H
31155 <sup>1</sup>	12" W x 60" H x 15" D	80 lbs.	\$430.00
31158 <sup>1</sup>	12" W x 60" H x 18" D	95 lbs.	\$485.00
31151 <sup>1</sup>	12" W x 60" H x 21" D	110 lbs.	\$540.00

## 12" WIDE SINGLE TIER - THREE WIDE

MODEL	UNIT SIZE	WE	IGHT	PRICE
<b>THREE WIDE</b> - (64" H v	vith base)	Compartment Size	e*: 10-3/4" W x 5	58-1/2" H
31355 <sup>1</sup>	36" W x 60" H x 15" D	24	0 lbs. \$	1,150.00
31358 <sup>1</sup>	36" W x 60" H x 18" D	28	5 lbs. \$	1,320.00
31351 <sup>1</sup>	36" W x 60" H x 21" D	330	0 lbs. \$	1,490.00





31158

31358

# **Designer Lockers displayed** with optional side panels

(side panels sold separately)

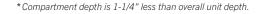
# 6' HIGH LOCKERS

## 12" WIDE SINGLE TIER - ONE WIDE

MODEL	UNIT SIZE	WEIGHT	PRICE
<b>ONE WIDE -</b> (76"	H with base)	Compartment Size*: 10-3/4	" W x 70-1/2" H
31165 <sup>1</sup>	12" W x 72" H x 15" I	90 lbs.	\$470.00
31168 <sup>1</sup>	12" W x 72" H x 18" I	105 lbs.	\$530.00
31161 <sup>1</sup>	12" W x 72" H x 21" I	120 lbs.	\$590.00

### 12" WIDE SINGLE TIER - THREE WIDE

MODEL	UNIT SIZE	WEIGHT	PRICE
<b>THREE WIDE -</b> (76'	H with base)	Compartment Size*: 10-3/4	" W x 70-1/2" H
31365 <sup>1</sup>	36" W x 72" H x 15" D	270 lbs.	\$1,280.00
31368 <sup>1</sup>	36" W x 72" H x 18" D	315 lbs.	\$1,445.00
31361 <sup>1</sup>	36" W x 72" H x 21" D	360 lbs.	\$1,610.00







31168


31368




















# Designer Locker **Options & Locks**

for lockers on pages 58-77



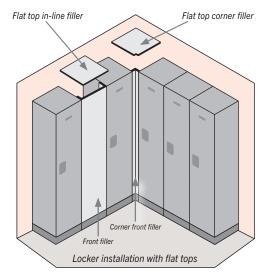
For ADA Compliance Guidelines Visit: www.lockers.com/ADA-Designer-Wood-Lockers

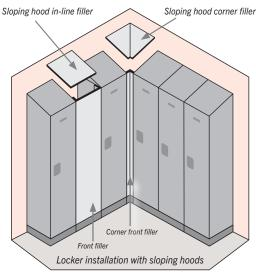
	SLOPING	HOODS					
	MODEL	DESCRIPTION	1			WEIGHT	PRICE
	FOR 12" W	IDE LOCKERS					
	33357 <sup>1</sup>	Sloping hood -	for 12" wide le	ockers - 15" de	ep - one wide	3 lbs.	\$60.00
	33359 <sup>1</sup>	Sloping hood -	for 12" wide le	ockers - 15" de	ep - three (3) wide	9 lbs.	\$155.00
	33353 <sup>1</sup>	Sloping hood -	for 12" wide le	ockers - 18" de	ep - one wide	3 lbs.	\$70.00
	33356 <sup>1</sup>	Sloping hood -	for 12" wide lo	ockers - 18" de	ep - three (3) wide	9 lbs.	\$180.00
	33352 <sup>1</sup>	Sloping hood -	for 12" wide le	ockers - 21" de	ep - one wide	4 lbs.	\$80.00
	33354 <sup>1</sup>	Sloping hood -	for 12" wide le	ockers - 21" de	ep - three (3) wide	12 lbs.	\$200.00
	FOR 15" W	IDE LOCKERS					
	22251 <sup>1</sup>	Sloping hood -	for 15" wide le	ockers - 18" de	ep - one wide	4 lbs.	\$80.00
	22253 <sup>1</sup>	Sloping hood -	for 15" wide le	ockers - 18" de	ep - three (3) wide	12 lbs.	\$200.00
	22252 <sup>1</sup>	Sloping hood -	for 15" wide le	ockers - 21" de	ep - one wide	5 lbs.	\$95.00
	22254 <sup>1</sup>	Sloping hood -	for 15" wide lo	ockers - 21" de	ep - three (3) wide	15 lbs.	\$235.00
	22255 <sup>1</sup>			ockers - 24" de	•	6 lbs.	\$110.00
	22257 <sup>1</sup>		for 15" wide lo	ockers - 24" de	ep - three (3) wide	18 lbs.	\$275.00
		IDE LOCKERS					
	22818 <sup>1</sup>			ockers - 18" de	•	5 lbs.	\$95.00
	22838 <sup>1</sup>				ep - three (3) wide	15 lbs.	\$235.00
	22811 <sup>1</sup>			ockers - 21" de	•	6 lbs.	\$110.00
	22831 <sup>1</sup>				ep - three (3) wide	18 lbs.	\$275.00
	22814 <sup>1</sup>			ockers - 24" de	•	7 lbs.	\$125.00
	22834 <sup>1</sup>		for 18" wide l	ockers - 24" de	ep - three (3) wide	21 lbs.	\$310.00
	SIDE PAI	NELS					
	MODEL	DESCRIPTION	١			WEIGHT	PRICE
	FOR 15" D	EEP LOCKERS					
	33300 <sup>1</sup>	Side panel - fo	r 5 feet high - v	without sloping	hood	15 lbs.	\$140.00
	33309 <sup>1</sup>	Side panel - fo	r 5 feet high - v	with sloping hoo	od	15 lbs.	\$155.00
	33330 <sup>1</sup>	Side panel - fo	r 6 feet high - v	without sloping	hood	15 lbs.	\$140.00
	33339 <sup>1</sup>	•	r 6 feet high - v	with sloping hoo	od	15 lbs.	\$155.00
		EEP LOCKERS					
	33303 <sup>1</sup>		-	without sloping		17 lbs.	\$155.00
	33304 <sup>1</sup>	•	-	with sloping hoo		17 lbs.	\$175.00
	33333¹		-	without sloping		17 lbs.	\$155.00
	33334 <sup>1</sup>	•	r 6 feet high - v	with sloping hoo	od	17 lbs.	\$175.00
		EEP LOCKERS					
	33305¹		-	without sloping		20 lbs.	\$175.00
	33306 <sup>1</sup>		-	with sloping hoo		20 lbs.	\$185.00
	33335 <sup>1</sup>		_	without sloping		20 lbs.	\$175.00
	33336 <sup>1</sup>	•	r 6 feet high - v	with sloping hoo	od	20 lbs.	\$185.00
		EEP LOCKERS	66			05.11	<b>*</b> 105.00
	22237 <sup>1</sup>	•	-	without sloping		25 lbs.	\$185.00
	22238 <sup>1</sup>		_	with sloping hoo	oa	25 lbs.	\$205.00
		NAL COMPA	RIMENI SE	IELVES			
		ESCRIPTION				WEIGHT	PRICE
		IDE LOCKERS					
	33394	•		vide lockers - 15	•	3 lbs.	\$25.00
	33398			vide lockers - 18		4 lbs.	\$30.00
	33391	•	shelf - for 12" v	vide lockers - 21	" deep - black	4 lbs.	\$35.00
		IDE LOCKERS					
	22298			vide lockers - 18		4 lbs.	\$30.00
	22291	·		vide lockers - 21		5 lbs.	\$35.00
	22294	•	shelf - for 15" v	vide lockers - 24	I" deep - black	5 lbs.	\$40.00
		IDE LOCKERS					<b></b>
	22898			vide lockers - 18		5 lbs.	\$40.00
	22891	•		vide lockers - 21	•	6 lbs.	\$50.00
	22894	Compartment	sneit - for 18" v	vide lockers - 24	i" deep - black	6 lbs.	\$55.00
1	Specify					M. Barrell	STORY OF
		gray	blue	black	maple	cherry	mahogany



#### **LOCKER FILLERS**

Salsbury locker fillers are an ideal option for locker installations that encounter obstructions such as pipes, columns and other obstacles. Corner and in-line fillers overlay gaps between the existing locker tops and are easily attached providing a finished look to the locker installation. Vertical front fillers provide a professional appearance to the locker installation. Locker fillers can be easily field cut for custom installations.





#### **TOP FILLERS - CORNER**

MODEL	DESCRIPTION	WEIGHT	PRICE
33337 <sup>1</sup>	Flat top filler - corner - for 15" deep lockers	4 lbs.	\$80.00
33338 <sup>1</sup>	Flat top filler - corner - for 18" deep lockers	4 lbs.	\$95.00
33331 <sup>1</sup>	Flat top filler - corner - for 21" deep lockers	5 lbs.	\$110.00
22239 <sup>1</sup>	Flat top filler - corner - for 24" deep lockers	5 lbs.	\$110.00
33377 <sup>1</sup>	Sloping hood filler - corner - for 15" deep lockers	5 lbs.	\$95.00
33378 <sup>1</sup>	Sloping hood filler - corner - for 18" deep lockers	5 lbs.	\$110.00
33371 <sup>1</sup>	Sloping hood filler - corner - for 21" deep lockers	6 lbs.	\$125.00
22279 <sup>1</sup>	Sloping hood filler - corner - for 24" deep lockers	6 lbs.	\$125.00

#### **TOP FILLERS - IN-LINE**

MODEL	DESCRIPTION	WEIGHT	PRICE
33347 <sup>1</sup>	Flat top filler - in-line - 15" wide - for 15" deep lockers	3 lbs.	\$60.00
33348 <sup>1</sup>	Flat top filler - in-line - 15" wide - for 18" deep lockers	3 lbs.	\$80.00
33341 <sup>1</sup>	Flat top filler - in-line - 15" wide - for 21" deep lockers	4 lbs.	\$95.00
22249 <sup>1</sup>	Flat top filler - in-line - 15" wide - for 24" deep lockers	4 lbs.	\$100.00
33387 <sup>1</sup>	Sloping hood filler - in-line - $15^{\prime\prime}$ wide - for $15^{\prime\prime}$ deep lockers	4 lbs.	\$80.00
33388 <sup>1</sup>	Sloping hood filler - in-line - 15" wide - for 18" deep lockers	4 lbs.	\$95.00
33381 <sup>1</sup>	Sloping hood filler - in-line - 15" wide - for 21" deep lockers	5 lbs.	\$110.00
22289 <sup>1</sup>	Sloping hood filler - in-line - 15" wide - for 24" deep lockers	5 lbs.	\$110.00

#### FRONT FILLERS - VERTICAL

gray

INONTI	TELENS - VERTICAL		
MODEL	DESCRIPTION	WEIGHT	PRICE
33369 <sup>1</sup>	Front filler - vertical - 9" wide - 72" high	10 lbs.	\$125.00
33367 <sup>1</sup>	Front filler - vertical - 15" wide - 72" high	15 lbs.	\$155.00
33364	Corner front filler - vertical - black - 72" high	5 lbs.	\$80.00
<sup>1</sup> Specify			

black

#### **DESIGNER LOCKER LOCKS / NUMBER PLATES**

MODEL	DESCRIPTION	PRICE
33310	Built-in lock - combination style	\$30.00
33311	Master control key - for built-in combination lock #33310	\$10.00
33315	Built-in lock - key style with (2) keys	\$30.00
33315-ADA	ADA compliant lock - key style with (2) key and (2) ADA key heads	\$40.00
33316	Master control key - for built-in key lock #33315	\$10.00
33399	Key blanks - for #33315 built-in locks - box of (50)	\$60.00
33320	Padlock - combination style	\$10.00
33321	Master control key - for combination padlock #33320	\$10.00
33325	Padlock - key style with (2) keys	\$10.00
33329	Key blanks - for #33325 key padlocks - box of (50)	\$60.00
33390	Electronic lock - factory installed (specify: silver or black finish)	\$75.00
33393	Custom lock installation - lock provided by owner	\$15.00
33395	Resettable combination lock (specify: silver or black finish)	\$30.00
33396	Master control key - for resettable combination lock #33395	\$10.00
33360	Custom engraved number plates - 2-1/4" W x 1-1/8" H	\$3.00



blue

#33320



cherry

maple

Sample recessed hasp with combination padlock (#33320) . displayed

mahogany







Sample electronic lock (#33390) in silver finish displayed







Sample recessed hasp with resettable combination lock (#33395) in silver finish displayed



