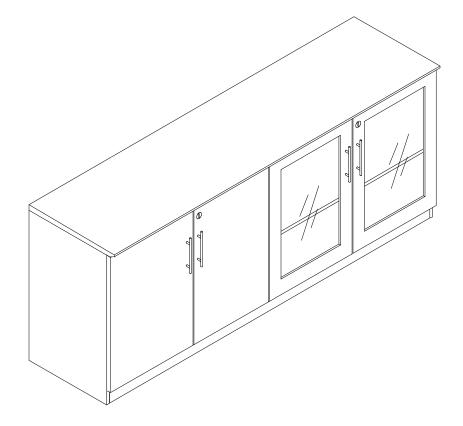


# Medina Series <sup>™</sup> Low Wall Cabinet Doors Model No. MVLCD



ASSEMBLY INSTRUCTIONS
CALL 1-800-822-8037 FOR ASSISTANCE

## **PARTS LIST**

Name	Part	Qty.	Spare Qty
K	REALS005	8	1
	4x16mm HB		
L		8	1
	REALS126 4X20mm		
M	нв	2	
	REALS402 Lock w/Keys&Ring		
N	НВ	4	
	Handle-Silver 96mm Center		
0	Handle Screw M4x25mm White	8	1
	REALS410		

Name	Part	Qty.	Spare Qty
R	REALS015	2	
S	REALS121	4	1
т	REALS171	2	
U	REALS106 Door Catch	2	
	Madeline		
	MVLCDHB		

Items with HB are in hardware box.

### PARTS LIST

Name	Part	Qty.
w		1
	MVLCD** Right Glass Door	
x		1
	MVLCD** Left Glass Door	

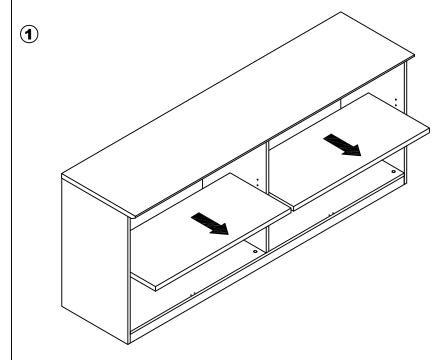
Name	Part	Qty.
Y	MVLCD** Right Wood Door	1
Z	MVLCD** Left Wood Door	1

#### \*\*Denotes Color Code

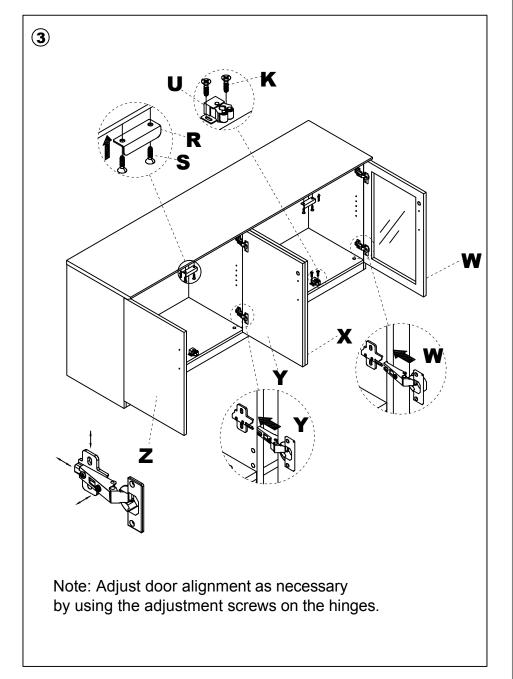
#### **IMPORTANT!**

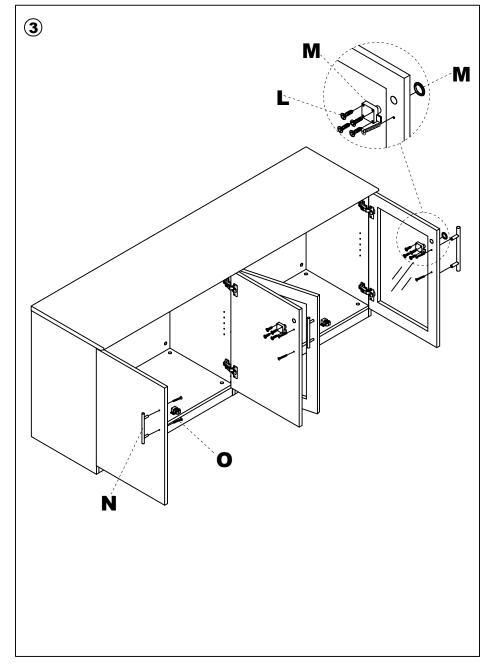
Review ALL instructions before beginning assembly.

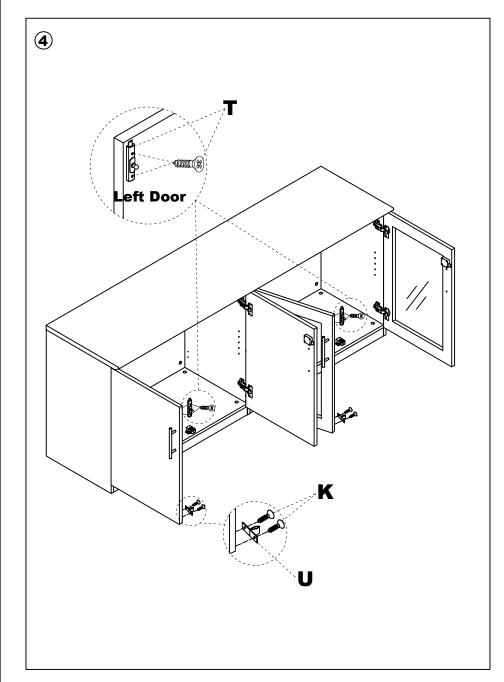
These instructions are provided to avoid problems that may occur from improper assembly or installation. Mayline and/or its distributor are not responsible for failure resulting from improper assembly or installation of this product. Moreover, all warranties are void for failure to follow these assembly instructions.

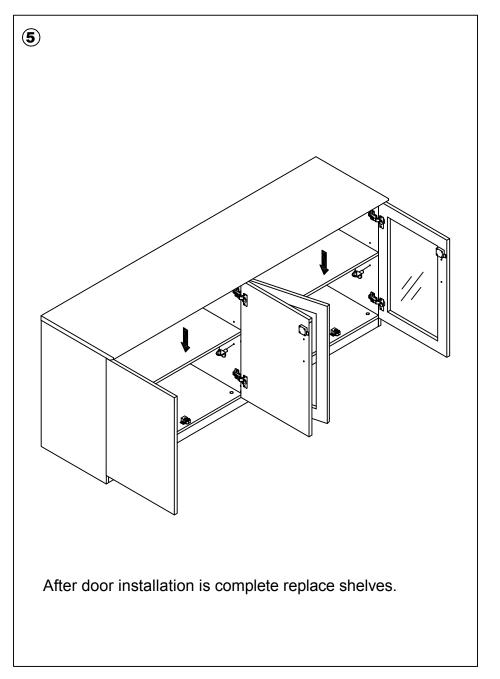


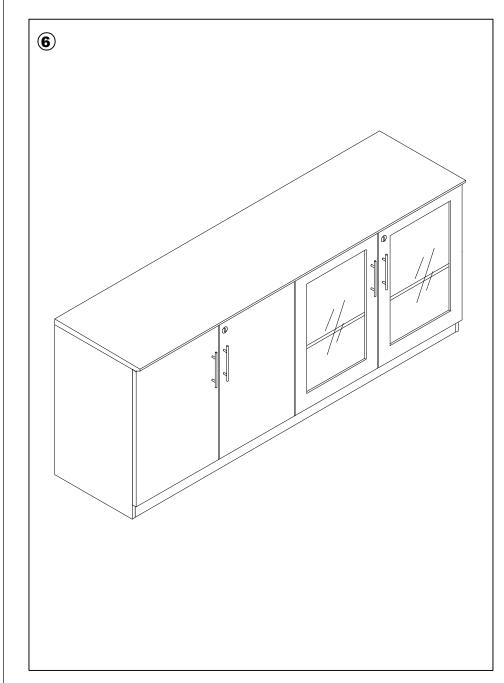
\*Wood Cabinet and shelves are purchased separately. For ease of installation, remove shelves before installing the doors.











## Pre-Installed Replacement Parts List

	Part	Included Qty.	Part	Included Qty.
(	REALS418 Hinge-Overlay	4	REALS417 Ø4X14mm White	16
ŀ	REALS419 Hinge-Half overlay	4		